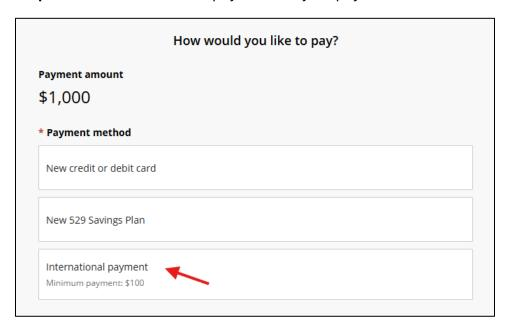
## MAKING INTERNATIONAL PAYMENTS

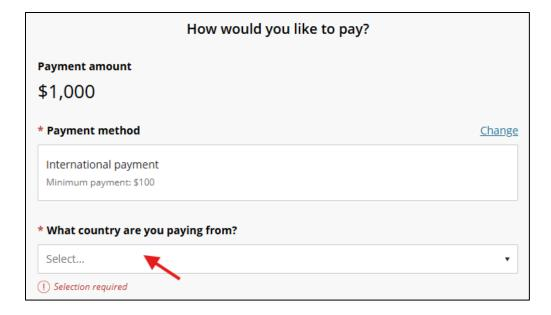
Transact Payments was chosen by New Mexico State University to give you a simple, reliable way to pay. This allows you to pay in your home currency, either online or by bank transfer, with competitive exchange rates and takes the stress and uncertainty out of paying for your tuition. Log in to your student portal to access Transact Payments and select "International payment" as your Payment method.



**Step 1**: Select "International payment" as your payment method on Transact Payments.

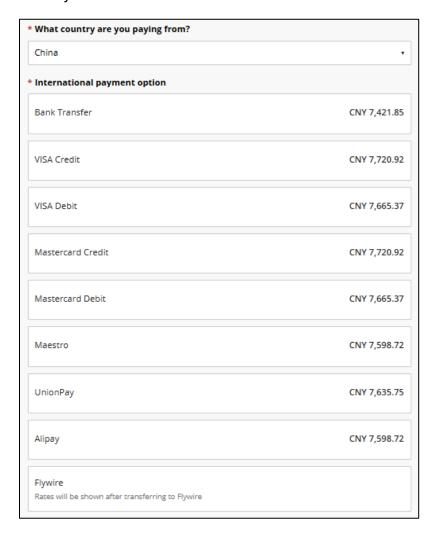


Step 2: Select the country from where your payment will be coming.



## PAYMENT METHODS AVAILABLE ON TRANSACT PAYMENTS

Below you will find a few of the methods available.



This is not a comprehensive list and more countries and methods are available.

## Step 3 & 4: Initiate the Payment

You will be required to enter your address and some personal information to finalize the payment request. Then, you will be provided with a payment receipt. If you selected "Bank Transfer," you will be provided with transfer instructions that must be processed by your bank within 48 hours.

## **NEED HELP WITH YOUR PAYMENT?**

Email: uar@nmsu.edu

Phone: 575-646-4911